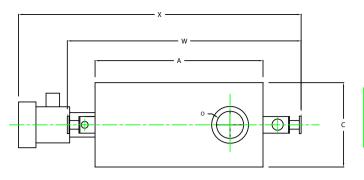
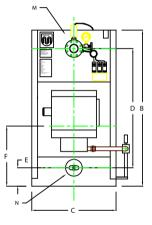
ZF0400W

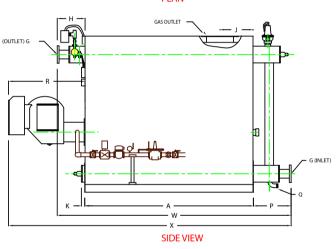


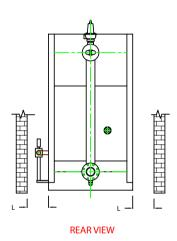
CHIMNEY FLANGE DIMS: O.D. = 19"

I.D. = 14-1/4" B.C.D = 16-1/2" NO. OF HOLES = 8 HOLE DIAMETER = 0.53"

PLAN







FRONT VIEW

	BOILER MODEL - ZF400W	INCHES	METRIC
Α	LENGTH OF BASE	87	2210
Α1	LENGTH OF SUPPORT FROM BASE		
В	HEIGHT	80 1/2	2045
C	WIDTH OF BASE	43 1/2	1105
D	CTR. LOWER DRUM TO CTR. UPPER DRUM	61 1/2	1562
Е	CENTER OF LOWER DRUM TO BOTTOM	9 1/2	241
F	CENTER OF BURNER OPENING TO BOTTOM	31	787
G	INLET / OUTLET FLANGE. CLASS 150	4	102
Н	NOZZLE CLEARANCE FROM TOP, FRONT	14 1/4	362
J	CENTER OF FLUE GAS OUTLET TO REAR	17	432
K	DRUM CLEARANCE FROM BASE, FRONT	1 3/4	44
L	TUBE REMOVAL CLEARANCE FROM BASE	26	660
М	UPPER DRUM, OD, NPS	8 5/8	219
N	LOWER DRUM, OD, NPS	8 5/8	219
0	FLUE GAS OUTLET, ID	14	356
Р	NOZZLE CLEARANCE FROM BASE, REAR	20 1/8	511
Q	BLOWDOWN, NPT	1 1/2	38
R	BURNER DIMENSION	39 1/2	1003
W	OVERALL BOILER LENGTH	121 3/8	3083
Х	OVERALL BOILER LENGTH WITH BURNER	146 5/8	3724

NOTE: DIMENSIONS SUBJECT TO CHANGE WITHOUT NOTICE CONSULT FACTORY FOR CERTIFIED DIMENSIONS.

UNILLY ADVANCED MFG, LLC

30 CMMERCE PARK DRIVE

40 CMMERCE PARK DRI