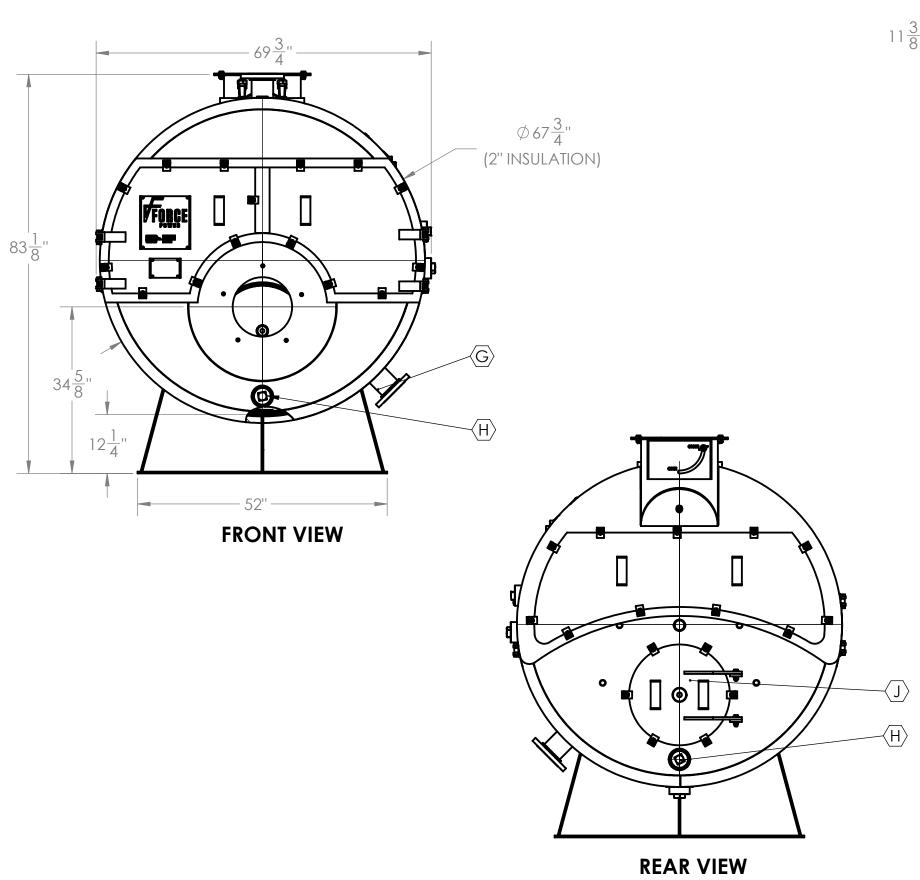
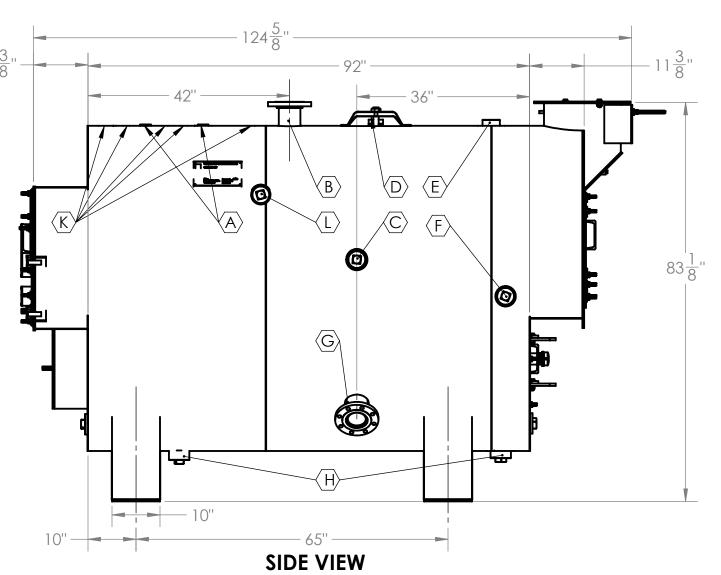
4 2

BOILER DATA		
OPERATING VOLUME (USG)	770	
OPERATING WEIGHT (LBS)	14200	
HEAT IMPUT (MBH)	2450	
OUTPUT (HP)	60	

VENT FLANGE DIMENSIONS			
OD	20-1/8		
ID	16		
B.C.D.	18.5		
NO. OF HOLES	8		
HOLE DIAMETER	1/2		

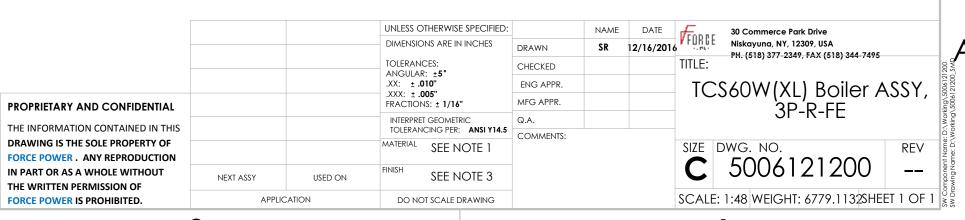
CONNECTION SCHEDULE					
TAG	DESCRIPTION	CONNECTION			
		SIZE (INCH)	TYPE	RATTING	
Α	CONTROLS	1-1/4	FULL COUPLING	3000#	
В	WATER OUTLET	4	SORF FLANGE	150#	
С	SURFACE BLOWDOWN	3	FULL COUPLING	3000#	
D	MANHOLE	12X16	ELLIPTICAL		
E	SAFETY RELIEF VALVE	2-1/2	FULL COUPLING	3000#	
F	REVERSING CHAMBER WASHOUT	3	FULL COUPLING	3000#	
G	WATER INLET	4	SORF FLANGE	150#	
Н	WASHOUTS	3	FULL COUPLING	3000#	
J	REAR ACCESS DOOR	20			
K	CONTROLS	3/4	FULL COUPLING	3000#	
L	FURNACE INSPECTION	3	FULL COUPLING	3000#	
M	TUBE PULL	92			





1. ADEQUATE BOIL OUT PROCEDURES MUST BE IMPLEMENTED BEFORE BOILER PLACED IN SERVICE (SEE OPERATION MANUAL).

- 2. PROPER WATER TREATMENT PROGRAM IS CRITICAL TO THE OPERATION OF THIS BOILER.
- 3. WARRANTIES, EXPRESSED OR IMPLIED, WILL BE RENDERED NULL AND VOID IF PROPER WATER TREATMENT PROGRAM IS NOT IMPLEMENTED AND MAINTAINED. CONSULT LOCAL WATER TREATMENT SPECIALISTS FOR DESIGN AND SUPPLY OF REQUIRED WATER TREATMENT SYSTEM
- 4. ALL DIMENSIONS FOR REFERENCE ONLY.



3

]

В